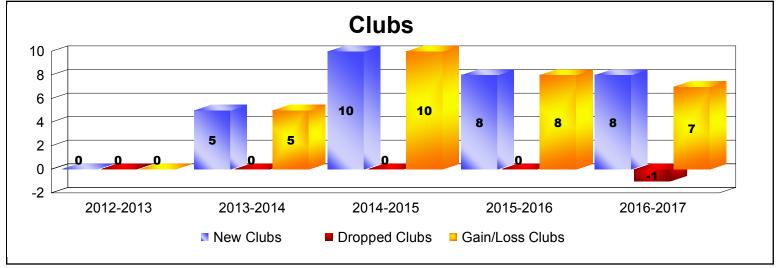
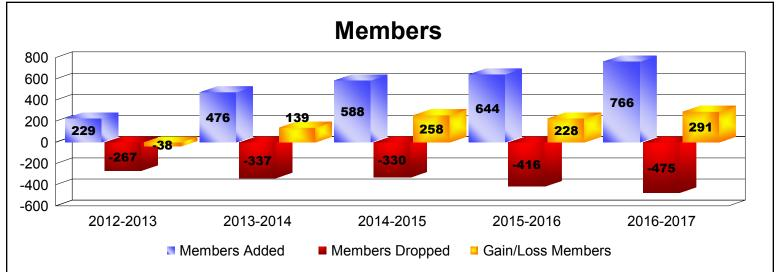
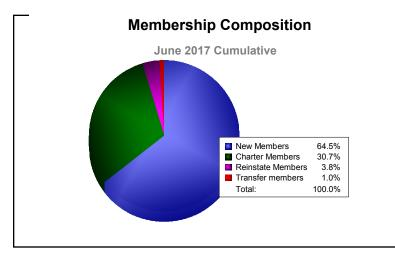
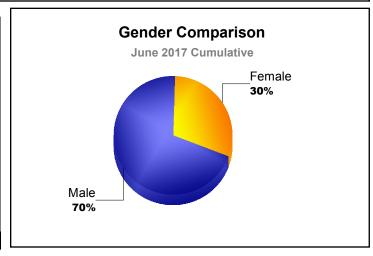
District 3234H1 As of June 2017 Cumulative

Year	New Clubs	Dropped Clubs	Gain/ Loss Clubs	New Members	Charter Members	Reinstate Members	Transfer Members	Total Member Added	Total Members Dropped	Gain/ Loss Members
2012-2013	0	0	0	213	0	11	5	229	-267	-38
2013-2014	5	0	5	312	109	28	27	476	-337	139
2014-2015	10	0	10	345	220	13	10	588	-330	258
2015-2016	8	0	8	399	193	15	37	644	-416	228
2016-2017	8	-1	7	494	235	29	8	766	-475	291
Average	6	0	6	353	151	19	17	541	-365	176









MBR0065 Page 1 of 1 7/21/2017 12:52:11PM